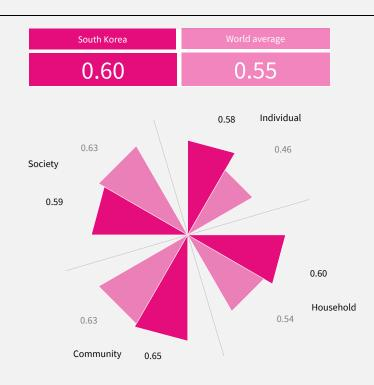
World Risk Poll 2021: A Resilient World? Understanding vulnerability in a changing climate

2021 World Risk Poll Resilience Index



The Resilience Index score is between 0 and 1, with a higher score indicating greater resilience. The overall score is calculated from scores in four areas:

1. 'Individual' resilience is the average of two survey items which measure agency/self-efficacy and educational attainment.

2. 'Household' resilience is the average of three metrics: one measuring financial assets, one measuring planning and one is the average of two survey items that measure access to communications.

3. 'Community' resilience is the average of two metrics: social capital and local infrastructure. These two metrics are each created from the average of three survey items.

4. 'Society' resilience is the average of three metrics: discrimination (scored from five survey items), government caring about wellbeing (one item), and a four-item index of confidence in national institutions.

SOUTH KOREA



INCOME LEVEL High income

SAMPLE SIZE 1,004

> FIELD DATE September 2021

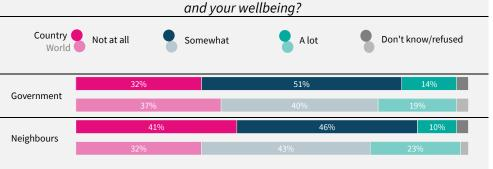
RESILIENCE INDEX

Country Ranking (out of 111)

29th

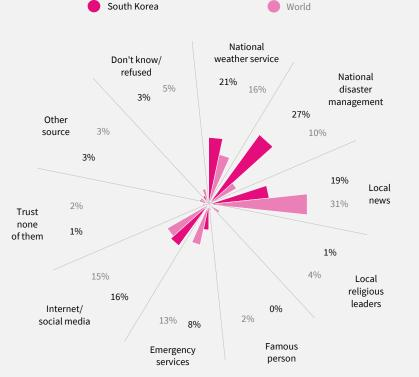


How much do you think the government cares about you and your wellbeing? How much do you think most of your neighbours care about you



Due to rounding, sums may add to +/-1 from 100%. Numerical values under 5% are not labelled. If data are not shown, it is because the item was not asked in this country.

Considering the sources of information you would access, which one would you trust MOST to provide information about a possible disaster in the city or area where you live?

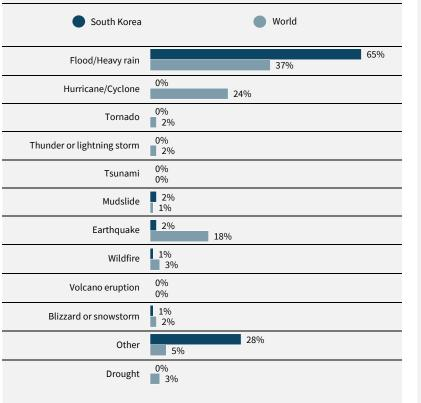


If data are not shown, it is because the item was not asked in this country.

Due to rounding, sums may add to +/-1 from 100%. If data are not shown, it is because the item was not asked in this country.

World Risk Poll 2021: A Resilient World? Understanding vulnerability in a changing climate

Thinking about the last disaster you experienced, what type of event was it?



Have any of the following happened to you in the past 12 months, or not? Have you...? (results by in-country income quintiles)

Gone without electricity

Been without clean drinking water for more than a day

Been unable to obtain food

because of shortages for more

Been unable to obtain medical

assistance or medicine for more

Been unable to access a

telephone for more

for more than a day

4%

2%

than a day

than a day

than a day

2%

3%

1%

🔴 Yes	No No	Does not apply/don't know/refused	
Quintiles			
Poorest 20%	<mark>6%</mark>	93%	
Second 20%		97%	
Middle 20%	<mark>5%</mark>	95%	
Fourth 20%		97%	
Richest 20%		96%	
Poorest 20%		96%	
Second 20%		99%	
Middle 20%		98%	
Fourth 20%		100%	
Richest 20%		99%	
Poorest 20%		97%	
Second 20%		99%	

1 001 000 20 /0	5178
Second 20%	99%
Middle 20%	100%
Fourth 20%	100%
Richest 20%	100%

Poorest 20%	7% 91%
Second 20%	96%
Middle 20%	98%
Fourth 20%	96%
Richest 20%	99%

Poorest 20%	<mark>5%</mark> 93%	
Second 20%	96%	
Middle 20%	98%	
Fourth 20%	98%	
Richest 20%	100%	

Due to rounding, sums may add to +/-1 from 100%. Numerical values under 5% are not labelled.

SOUTH KOREA

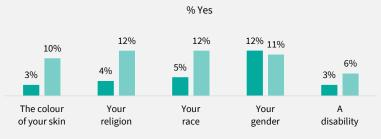
REGION Eastern Asia

INCOME LEVEL High income

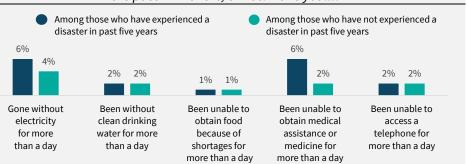
> SAMPLE SIZE 1.004

> > FIELD DATE September 2021

Have you, personally, ever experienced any discrimination because of any of the following? South Korea World



Have any of the following happened to you in the past 12 months, or not? Have you...?





If data are not shown, it is because the item was not asked in this country.