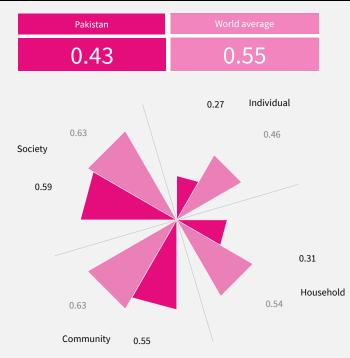
World Risk Poll 2021: A Resilient World? Understanding vulnerability in a changing climate

2021 World Risk Poll Resilience Index



The Resilience Index score is between 0 and 1, with a higher score indicating greater resilience. The overall score is calculated from scores in four areas:

1. 'Individual' resilience is the average of two survey items which measure agency/self-efficacy and educational attainment.

2. 'Household' resilience is the average of three metrics: one measuring financial assets, one measuring planning and one is the average of two survey items that measure access to communications.

3. 'Community' resilience is the average of two metrics: social capital and local infrastructure. These two metrics are each created from the average of three survey items.

4. 'Society' resilience is the average of three metrics: discrimination (scored from five survey items), government caring about wellbeing (one item), and a four-item index of confidence in national institutions.

PAKISTAN

REGION Southern Asia

INCOME LEVEL Lower-middle income

> SAMPLE SIZE 1,000

> > FIELD DATE December 2021

RESILIENCE INDEX

Country Ranking (out of 111)

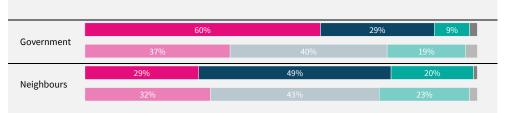
Some Social resilience items were not asked in this country, resulting in an incomplete Resilience Index for ranking. Refer to the methodology report for more information.



Due to rounding, sums may add to +/-1 from 100%. If data are not shown, it is because the item was not asked in this country.

If data are not shown, it is because the item was not asked in this country.

Country World



How much do you think the government cares about you and your wellbeing? How much do you think most of your neighbours care about you and your wellbeing?

Somewhat

Not at all

Due to rounding, sums may add to +/-1 from 100%. Numerical values under 5% are not labelled. If data are not shown, it is because the item was not asked in this country.

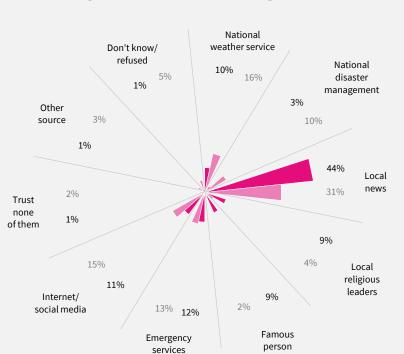
World

A lot

Don't know/refused

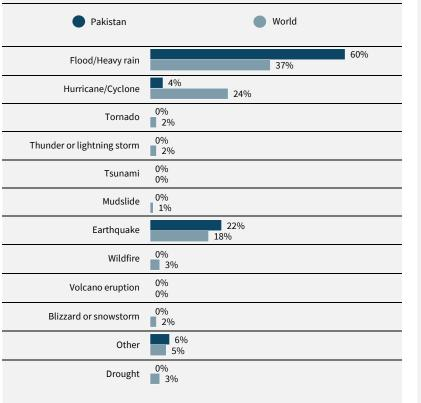
Considering the sources of information you would access, which one would you trust MOST to provide information about a possible disaster in the city or area where you live?

Pakistan



World Risk Poll 2021: A Resilient World? Understanding vulnerability in a changing climate

Thinking about the last disaster you experienced, what type of event was it?



Have any of the following happened to you in the past 12 months, or not? Have you...? (results by in-country income quintiles)

e Yes	No	•	Does not app know/refuse	2.
Quintiles				
Poorest 20%		81%		190
Second 20%	74%			26%
Middle 20%	76%			24%
Fourth 20%		63%		37%
Richest 20%		59%		39%
Poorest 20%	26%		74%	
Second 20%	26%		74%	
Middle 20%	28%		72%	
Fourth 20%	24%		75%	
Richest 20%	30%		70%	
Poorest 20%	42%		57%	

Poorest 20%	42%		57%	
Second 20%	36%		64%	
Middle 20%	28%		72%	
Fourth 20%	12%		88%	
Richest 20%	9%		91%	

est 20%	54%			45%	
nd 20%	42	%	58%		
le 20%	409	%	60%		
h 20%	23%		77%		
st 20%	20%		80%		

est 20%	59%		37%	5%
nd 20%	48%		44%	8%
le 20%	38%		58%	
h 20%	37%		59%	
st 20%	30%		67%	

Due to rounding, sums may add to +/-1 from 100%. Numerical values under 5% are not labelled.

PAKISTAN

REGION Southern Asia

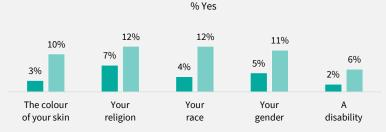
INCOME LEVEL Lower-middle income

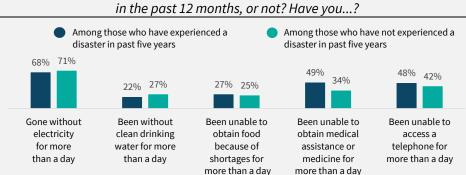
> SAMPLE SIZE 1.000

> > FIELD DATE December 2021

Foundation

Have you, personally, ever experienced any discrimination because of any of the following? Pakistan World





Have any of the following happened to you

Gone without electricity

Been without clean drinking

water for more than a day

Been unable to obtain food

because of shortages for more

Been unable to obtain medical

assistance or medicine for more

Been unable to access a

telephone for more

Poore

Secon

Middl Fourt

Riche

Poore

Secon

Middl Fourt

Riche

for more than a day

71%

27%

than a day

25%

than a day

36%

than a day

42%

If data are not shown, it is because the item was not asked in this country.